995 W TUNNEL BLVD **Terrebonne Council on Aging**

Directly Generated Federal Government

Local Government

State Government

Directly Generated

Local Government State Government

Federal Government

Total Operating Funds Expended

Total Capital Funds Expended

2022 Annual Agency Profile

NTD ID 60232

Financial Information

\$3,241 \$434,255

\$437,496

\$0 \$0

\$0 \$0 \$0

Sources of Operating Funds Expended

Sources of Capital Funds Expended

HOUMA, LA 70360-5557

Service Consumed

27,907 Annual Unlinked Trips (UPT)

Service Supplied

284,068 Annual Vehicle Revenue Miles (VRM) 21,892 Annual Vehicle Revenue Hours (VRH)

Database Information Assets

NTDID: 60232 **Revenue Vehicles** Reporter Type: Rural Reporter Servie Vehicles **Facilities** Asset Type Tier II 6R02 Sponsor NTDID

General Information

Modal Characteristics

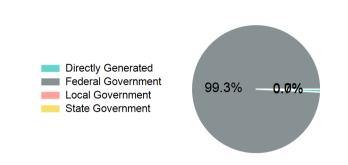
Overview

	Directly Occupated	Purchased	Total Vahialas Ou sustadiu		Ou anatima		Americal Halfinhand	Ammont Waldela	Assessed Walkinda	Average Fleet
Mode	Directly Operated VOMS	Transportation VOMS	Total Vehicles Operated in Maximum Service (VOMS)	Fare Revenues	Operating Expenses	Capital Expenses	Annual Unlinked Pass. Trips	Annual Vehicle Revenue Miiles	Annual Vehicle Revenue Hours	Age in Years
Demand Response	19	0	19	\$3,241	\$437,496	\$0	27,907	284,068	21,892	6
Total (all modes)	19	0	19	\$3,241	\$437,496	\$0	27,907	284,068	21,892	

Metrics	Service Efficience	Service Effectiveness			
Mode	Operating Expenses per Vehicle Revenue Mile	Operating Expenses per Vehicle Revenue Hour	Operating Expenses per UPT	UPT per Vehicle Revenue Mile	UPT per Vehicle Revenue Hour
Demand Response	\$1.54	\$19.98	\$15.68	0.1	1.3
Total	\$1.54	\$19.98	\$15.68	0.1	1.3

2022 Financial Breakdown

Operating Funding Sources

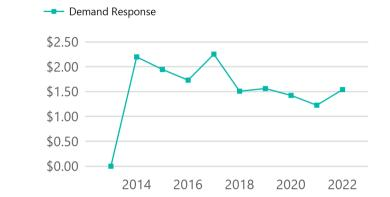


Capital Funding Sources

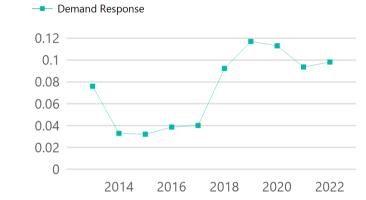


Metrics - Time Series

Operating Expenses per Vehicle Revenue Mile



Unlinked Passenger Trip per Vehicle Revenue Mile



Performance Measure Targets - 2023

Performance Measure - Asset -Target % not in State of Good

http://www.terrebonnecoa.com/solution/rural-transit

Facility - Administrative / Maintenance Facilities - 0% Rolling Stock - CU - Cutaway - 23% Rolling Stock - MV - Minivan - 59% Rolling Stock - SV - Sports Utility Vehicle -

Rolling Stock - VN - Van - 90%